

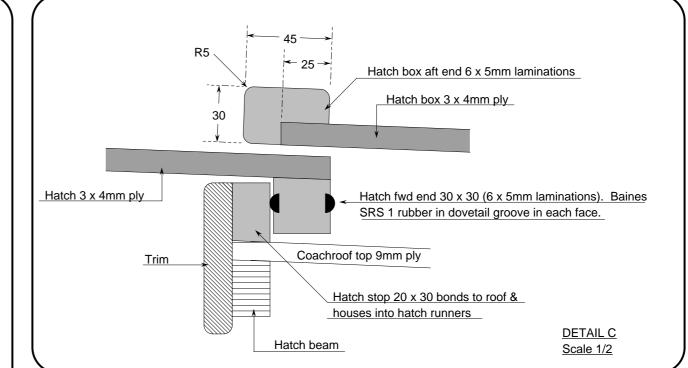
SECTION AT -3150

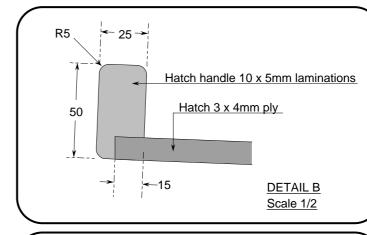
c/line

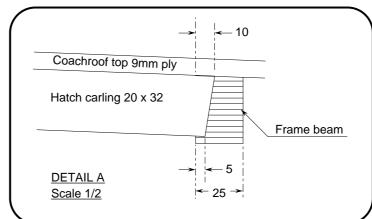
250

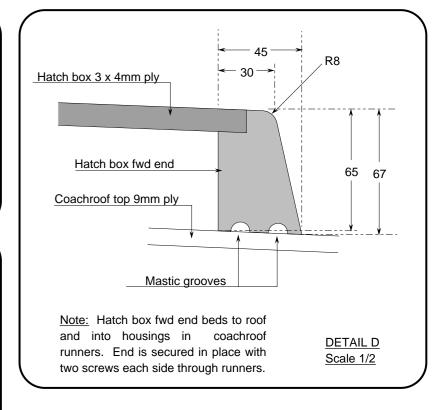
300

Bevel 1mm off fwd edge









- The Zero Point is the front of the stem at underside of deck at the sheer.
 - Heights are measured above or below (marked "-") the dwl.
- Offsets on diagonals are measured along the diagonal.
- Waterlines are marked "wl" followed by their height.
- Buttock lines are marked "b" followed by their offset. Diagonals are marked "d" followed by their height on the centreline and then their angle to it.
- 10. All offsets are to inside ofskin unless otherwise noted.



Boat 119

Main Hatch Detail

1/10 & 1/2 Date 20/05/2000 Plan No. 119/009/02 Issue No. 01 web

© bmarkweb Ltd 2002 All Rights Reserved

All dimensions in millimetres unless noted otherwise